



ALUMINUM

BEAUTIFUL. DURABLE. STRUCTURAL.





ROUND FLUTED



Round Fluted Columns are complimented by matching capitals and bases. These structural columns are available in 6", 8", 10" and 12" diameter.







ROUND FLUTED

Nominal	Shipping	Dimensions			
Size	Weight (lbs.)	Α	В	С	
6"x8' * •	19	6"	7-9/16"	1-3/4"	
6"x9' * •	21	6"	7-9/16"	1-3/4"	
6" x 10' * •	23	6"	7-9/16"	1-3/4"	
8"x8' * •	24	7-5/8"	9-7/16"	2-1/8"	
8" x 9' * •	27	7-5/8"	9-7/16"	2-1/8"	
8" x 10' * •	30	7-5/8"	9-7/16"	2-1/8"	
8" x 12'	30	7-5/8"	9-7/16"	2-1/8"	
10" x 8'	29	9-3/8"	11-1/4"	2-3/8"	
10" x 9'	32	9-3/8"	11-1/4"	2-3/8"	
10" x 10'	34	9-3/8"	11-1/4"	2-3/8"	
10" x 12'	40	9-3/8"	11-1/4"	2-3/8"	
10" x 20'	63	9-3/8"	11-1/4"	2-3/8"	
12" x 10'	65	11-1/2"	15-1/8"	2-3/4"	
12" x 16'	99	11-1/2"	15-1/8"	2-3/4"	
12" x 20'	115	11-1/2"	15-1/8"	2-3/4"	





Capital (Low Profile)



Base (Low Profile)

† Load-bearing capacity is dependent on distributing the load evenly over bearing surfaces of the shaft. All installation information is of general nature; columns should be installed and secured (fastened) according to standard construction practices and in compliance with applicable local, state and federal building regulations. Note: 2nd story balconies should not be attached directly to the side of any column.



- Certified PCI 4000 A2 (AAMA 2604) & A3 (AAMA 2605)
- Verified AAMA 2604/2605
 Compliant
 - Available in 12 colors
 - Matching aluminum capitals and bases
- Made in the U.S.A.

- Quick Ship Program*
- Column boxes include capitals and bases
- Load bearing[†]
- Ideal for commercial and residential applications
- Wraps around existing post (modifications may be necessary)
- Lifetime Limited Warranty

SQUARE FLUTED



Our Traditional Square Fluted Columns come in 6", 8", 10" and 12" square. These structural columns are complimented with capitals and bases offering both peace of mind and a beautiful finished look.





SQUARE FLUTED

Nomina	l Size	Shipping	Dimensions		
		Weight (lbs.)	Α	В	С
6" x 8'	* •	24	5-1/2"	8-1/2"	2"
6" x 9'	* •	27	5-1/2"	8-1/2"	2"
6" x 10'	* •	29	5-1/2"	8-1/2"	2"
8" x 8'	* •	31	7-1/2"	10-1/2"	2"
8" x 9'	* •	34	7-1/2"	10-1/2"	2"
8" x 10'	* •	38	7-1/2"	10-1/2"	2"
8" x 12'		40	7-1/2"	10-1/2"	2"
10" x 8'		44	9-1/2"	12-9/16"	2-11/16"
10" x 9'		48	9-1/2"	12-9/16"	2-11/16"
10" x 10'		49	9-1/2"	12-9/16"	2-11/16"
10" x 12'		57	9-1/2"	12-9/16"	2-11/16"
10" x 20'		86	9-1/2"	12-9/16"	2-11/16"
12" x 10'		60	11-1/2"	15-7/16"	3-3/16"
12" x 16'		94	11-1/2"	15-7/16"	3-3/16"
12" x 20'		116	11-1/2"	15-7/16"	3-3/16"





Capital (Low Profile)

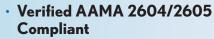


Base (Low Profile)

† Load-bearing capacity is dependent on distributing the load evenly over bearing surfaces of the shaft. All installation information is of general nature; columns should be installed and secured (fastened) according to standard construction practices and in compliance with applicable local, state and federal building regulations. Note: 2nd story balconies should not be attached directly to the side of any column.







- Available in 12 colors
- Matching aluminum capitals and bases
- Made in the U.S.A.

- Quick Ship Program*
- Column boxes include capitals and bases
- Load bearing[†]
- Ideal for commercial and residential applications
- Wraps around existing post (modifications may be necessary)
- Lifetime Limited Warranty



SMOOTH WITH ASTRAGAL



Our architecturally pleasing Smooth Columns include an Astragal with matching capital and base. These structural columns are offered in sizes 6", 8" and 10" square.

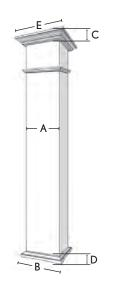




Nominal	Shipping	Dimensions				
Size	Weight (lbs.)	Α	В	С	D	E
6" x 8'	23	5-1/2"	8-1/2"	2-5/8"	2"	9-13/16"
6" x 9'	26	5-1/2"	8-1/2"	2-5/8"	2"	9-13/16"
6" x 10'	28	5-1/2"	8-1/2"	2-5/8"	2"	9-13/16"
8" x 8'	31	7-1/2"	10-1/2"	2-5/8"	2"	11-13/16"
8" x 9'	34	7-1/2"	10-1/2"	2-5/8"	2"	11-13/16"
8" x 10'	37	7-1/2"	10-1/2"	2-5/8"	2"	11-13/16"
8" x 12'	44	7-1/2"	10-1/2"	2-5/8"	2"	11-13/16"
10" x 8'	40	9-1/2"	12-9/16"	2-5/8"	2-11/16"	13-13/16"
10" x 9'	44	9-1/2"	12-9/16"	2-5/8"	2-11/16"	13-13/16"
10" x 10'	49	9-1/2"	12-9/16"	2-5/8"	2-11/16"	13-13/16"
10" x 12'	57	9-1/2"	12-9/16"	2-5/8"	2-11/16"	13-13/16"
10" x 20'	92	9-1/2"	12-9/16"	2-5/8"	2-11/16"	13-13/16"









Decorative Capital With Astragal



Base (Low Profile)






- Verified AAMA 2604/2605 Compliant
- Available in 12 colors
- Matching ornate aluminum capitals and bases with adjustable height astragal
- Made in the U.S.A.

- Quick Ship Program*
- Column boxes include capitals and bases
- Load bearing[†]
- · Ideal for commercial and residential applications
- Wraps around existing post (modifications may be necessary)
- Lifetime Limited Warranty

[†] Load-bearing capacity is dependent on distributing the load evenly over bearing surfaces of the shaft. All installation information is of general nature; columns should be installed and secured (fastened) according to standard construction practices and in compliance with applicable local, state and federal building regulations. Note: 2nd story balconies should not be attached directly to the side of any column.

RECESSED





Our detailed Recessed Columns are complimented by matching capitals and bases. These structural columns are offered in 6" and 8" square.

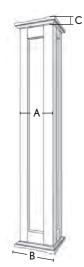


Nomina	l Size	Shipping		Dimensions	
1401111110	1 3120	Weight (lbs.)	Α	В	С
6" x 8'	•	26	5-1/2"	8-1/2"	2"
6" x 9'	•	28	5-1/2"	8-1/2"	2"
6" x 10'	•	31	5-1/2"	8-1/2"	2"
8" x 8'	•	30	7-1/2"	10-1/2"	2"
8" x 9'	•	33	7-1/2"	10-1/2"	2"
8" x 10'	•	36	7-1/2"	10-1/2"	2"

RECESSED



Optional mounting blocks simplify the rail mounting process.

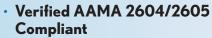




Base (Low Profile)







- Available in 12 colors
- Matching aluminum capitals and bases
- Made in the U.S.A.

- Quick Ship Program*
- Column boxes include capitals and bases
- Load bearing[†]
- Ideal for commercial and residential applications
- Wraps around existing post (modifications may be necessary)
- Lifetime Limited Warranty



[†] Load-bearing capacity is dependent on distributing the load evenly over bearing surfaces of the shaft. All installation information is of general nature; columns should be installed and secured (fastened) according to standard construction practices and in compliance with applicable local, state and federal building regulations. Note: 2nd story balconies should not be attached directly to the side of any column.

SMOOTH



The versatile Smooth Column with matching capitals and bases compliment any home or estate entry. These structural columns are offered in 6", 8" and 10" square.





SMOOTH

Nominal Size	Shipping	Dimensions			
140mmai 3ize	Weight (lbs.)	Α	В	С	
6"x8' * •	25	5-1/2"	8-1/2"	2"	
6" x 9' •	27	5-1/2"	8-1/2"	2"	
6" x 10'	30	5-1/2"	8-1/2"	2"	
8" x 8' * •	33	7-1/2"	10-1/2"	2"	
8" x 9'	36	7-1/2"	10-1/2"	2"	
8" x 10'	39	7-1/2"	10-1/2"	2"	
8" x 12'	44	7-1/2"	10-1/2"	2"	
10" x 8'	40	9-1/2"	12-9/16"	2-11/16"	
10" x 9'	44	9-1/2"	12-9/16"	2-11/16"	
10" x 10'	49	9-1/2"	12-9/16"	2-11/16"	
10" x 12'	57	9-1/2"	12-9/16"	2-11/16"	
10" x 20'	92	9-1/2"	12-9/16"	2-11/16"	







Base (Low Profile)

† Load-bearing capacity is dependent on distributing the load evenly over bearing surfaces of the shaft. All installation information is of general nature; columns should be installed and secured (fastened) according to standard construction practices and in compliance with applicable local, state and federal building regulations. Note: 2nd story balconies should not be attached directly to the side of any column.

FEATURES





 $\mathsf{T}\mathsf{c}$



- Verified AAMA 2604/2605 Compliant
- Available in 12 colors
- Matching aluminum capitals and bases
- Made in the U.S.A.

- Quick Ship Program*
- Column boxes include capitals and bases
- Load bearing[†]
- · Ideal for commercial and residential applications
- Wraps around existing post (modifications may be necessary)
- Lifetime Limited Warranty



HURRICANE BRACKET SYSTEM

- Answer to your UPLIFT code requirements
- Meets ASCE-7-02 for 150 m.p.h. winds
- Independent lab & engineer certified
- Competitively priced
- Packaged complete with all fasteners
- Easy to install & inspect
- Mounted to the column shaft for maximum strength
- Patent pending

	Column	Quantity
	All non-fluted square aluminum columns*	1 set per column
١	8" fluted, square aluminum columns	1 set per column
	6" fluted, square aluminum columns	1 set per column
	8" fluted, round aluminum columns	1 set per column
	6" fluted, round aluminum columns	1 set per column

*Exceptions: Recessed

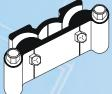
Includes complete set of hardware and fasteners



Floor application shown above
2-Piece
Bracket System
for Smooth and Recessed
Columns



Floor application shown above
3-Piece
Bracket System
for Square Fluted Columns



2-Piece Bracket System for Round Fluted Columns

FOR ROUND FLUTED ALUMINUM COLUMNS





FOR SQUARE FLUTED ALUMINUM COLUMNS









MOUNTING BRACKET



ALUMINUM COLUMN CUTS

DSI Columns are available in the following plan types.
Please specify when you order.
Round and square column shafts, capitals and bases cut to meet special installation requirements.



Full

)

Pilaster Cut







ADAPTER KITS



For Vinyl and Aluminum Railing





NEW BULK PACKAGING

Mix 20 Columns per skid



STANDARD AAMA 2604 ARCHITECTURAL POWDER COATED COLORS

A variety of standard colors combined with the option of custom colors to compliment your home. From satin colors to textured colors to multi-colors, the possibilities are endless. 12 Standard AAMA 2604 colors available, custom AAMA 2604 colors are available as special order. AAMA 2605 colors are all special order. Black Fine **Bronze Fine** Satin Black **Texture** Ninety Bronze **Texture** Clay Gloss Beige Gloss White White Fine Texture Speckled Walnut Chocolate Silver Sandy Shore







CLEAN: City water rinse **CLEANER:** Recycling reverse osmosis water rinse **CLEANTEST:** Pure reverse osmosis water rinse **SEALER:** Dried-in-place aluminum sealer



A 200 MPH air blast removes water drops from the pre-treated aluminum. A convection oven completes the dry-off process.



Powder is applied with 18 automated and 2 manual spray guns. Compressed process air is dried to -35°F Dew Point for superior adhesion.



The powder coating is then bonded and adhered to the aluminum sub-straight in a 400 degree cure stage.



The powder coating application booth produces zero VOC emissions. Powder is stored and applied in a climate controlled positive pressure environmental room. Ten pre-treat system titration checks twice per shift maintain system parameters and ten QC checks are completed every hour on product coming off the powder-coating line. Parts are not touched by human hands during the pre-treat, dry-off, application and cure process to maintain ultimate cleanliness of powder-coated parts.



DSI is a PCI 4000 certified and verified AAMA 2604 and AAMA 2605 compliant powder coating applicator. The powder coating process is accredited by the American Architectural Manufacturing Association and the Powder Coating Institute. Our powder coating is custom blended from a Super Durable Polyester TGIC (Triglycidyl Isocyanurate) resin-base, using premium pigmentation to meet AAMA 2604 specifications. Our AAMA 2605 is a fluorocarbon polymer resin system.



DSI FAMILY OF PRODUCTS















